
OPTIMUM



Maximum value

The entirely new **OPTIMUM** collection **pushes the boundaries of what is possible**. Its special construction is made primarily out of carbon fiber. Due to the rigidity of the construction, this is the door with **the best sealing and** resistance to extreme weather conditions. All doors can be upgraded with RC2 standard for burglar resistance. Never before has this class of front doors been so sophisticatedly constructed, with so many superior features.


NEW LIMITS OF WHAT IS POSSIBLE

watertightness air permeability **600** Pa

The strongest construction

CarbonCore is the only patented **carbon construction** developed exclusively for entrance doors. Carbon fibres are extremely light, rigid and significantly stronger than steel, which is why they are used in state-of-the-art aircraft as well as the most prestigious front doors. There is no warping of the doors, be it in the scorching sun or in the coldest of winter. Because they seal better, there is no draft. Opening is completely effortless. CarbonCore is by far the strongest construction found in this class of entrance doors.







Doors that seal like a wall

CarbonCore doors are a combination of two innovations: the extremely rigid carbon fibre construction and the Magnet WeatherSeal magnetic seal. In the german testing laboratory Ift Rosenheim the doors have been accredited with the exceptional 9A watertightness rating, as they remained completely watertight at a pressure of 600 Pa, which corresponds to wind speeds of 114km/h. This is as much as six times the strain that a normal entrance door can withstand. This simply means: no drafts and leakage, regardless of the strength of the wind or storm.





7211

Colour FS 9016 / Handle 9613 / Stainless steel protective trim 6267

7110

Colour FS 7016 / Peephole 6202-1 / Personalized handle ROUND180 with illumination LABELUX / Reliable locking system with SECURO finger scanner in the handle and ARMO COMFORT ELECTRO lock / Stainless steel protective trim 6203





Colour 80077 / Additional paint outside wood decor NATURAL OAK / Handle ANGULAR115 NERO / Reliable locking system with SECURO finger scanner in the handle and ARMO COMFORT ELECTRO lock / Frontal ambient lighting LUX 6949

7210

Colour 80077 / Additional paint outside wood decor TWISTED OAK / Handle ROUND115 / Reliable locking system with SECURO finger scanner in the handle and ARMO COMFORT ELECTRO lock $\!\!/$ Stainless steel protective trim 6267







Colour 9005 FS / Additional paint outside wood decor OLIVE / Door leaf horizontal pattern / Glass motif sandblasted / Handle ANGULAR180 NERO / Reliable locking system with SECURO finger scanner in the handle and ARMO COMFORT ELECTRO lock

7500

 $\textbf{Colour} \; \mathsf{FS} \; 9016 \, \textit{/} \; \textbf{Handle} \; 9617 \; \textbf{with} \; \mathsf{LUX} \; \textbf{illumination} \, \textit{/} \; \textbf{Reliable} \; \textbf{locking} \; \textbf{system} \; \textbf{with} \; \mathsf{SECURO} \; \textbf{finger}$ scanner and ARMO COMFORT ELECTRO lock / Stainless steel protective trim 6267



7490

Colour 80077 / Glass motif sandblasted / Handle 9617 with LUX illumination / Reliable locking system with SECURO finger scanner and ARMO COMFORT ELECTRO lock





Colour 70161 / Additional paint outside 70105 / Glass motif sandblasted / Handle ROUND95 / Reliable locking system with SECURO finger scanner in the handle and ARMO COMFORT ELECTRO lock / Stainless steel protective trim 6267



7290

Colour 80077 / Glass motif sandblasted / Handle ROUND95 / Reliable locking system with SECURO finger scanner in the handle and ARMO COMFORT ELECTRO lock / Stainless steel protective trim 6203 with ambient lighting $\ensuremath{\text{LUX}}$

7160

Colour FS 9016 / Glass motif sandblasted / Handle ROUND55 / Reliable locking system with SECURO finger scanner and ARMO COMFORT ELECTRO lock / Stainless steel protective trim 6267

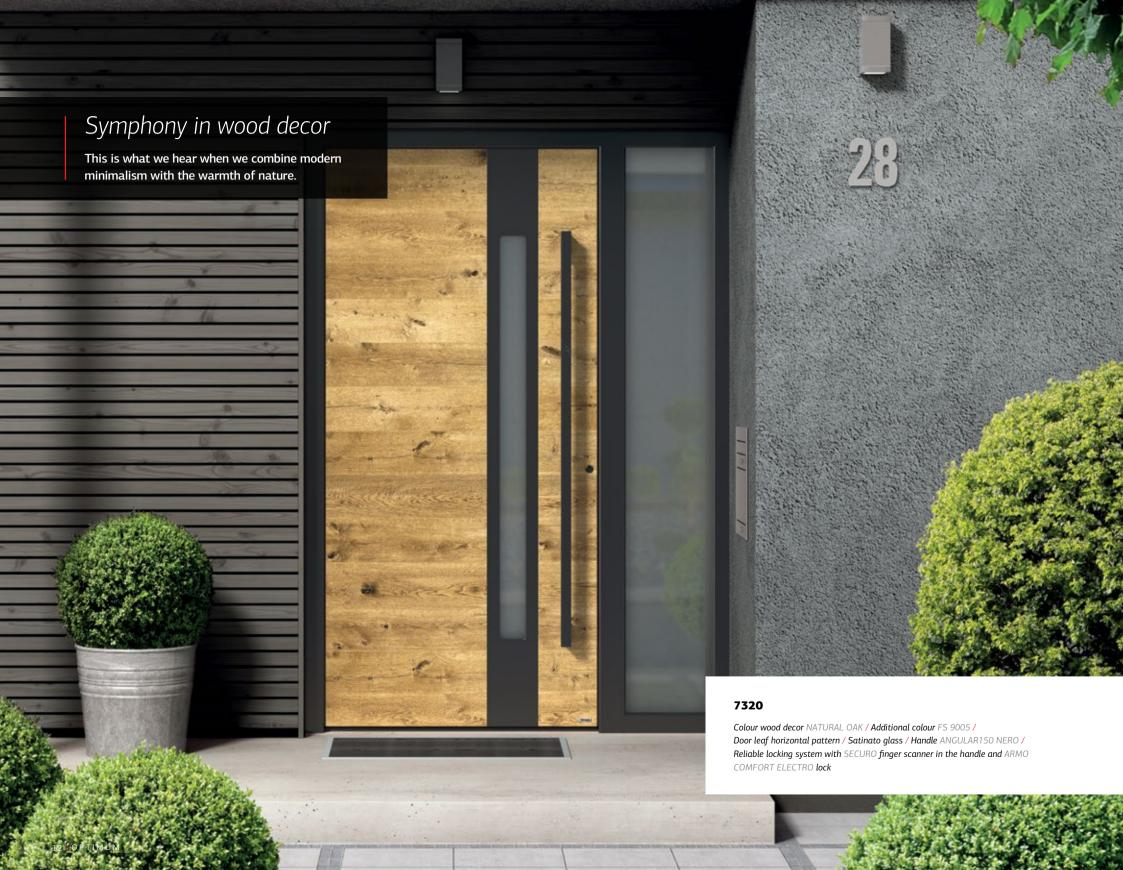




Colour 70105 / Glass motif sandblasted / Handle ROUND95 / Reliable locking system with SECURO finger scanner in the handle and ARMO COMFORT ELECTRO lock / Stainless steel protective trim 6267



ELECTRO lock / Stainless steel protective trim 6203







Colour FS 7016 / Satinato glass / Handle ROUND75 / Reliable locking system with SECURO finger scanner in the handle and ARMO COMFORT ELECTRO lock

7310

Colour FS 9016 / Satinato glass / Handle ROUND55 / Reliable locking system with SECURO finger scanner and ARMO COMFORT ELECTRO lock / Stainless steel protective trim 6267





Colour FS 8019 / Glass motif sandblasted / Handle ANGULAR135 with LUX illumination / Reliable locking system with SECURO finger scanner in the handle and ARMO COMFORT ELECTRO lock / Stainless steel protective trim 6267

7460

Colour 70105 / Glass motif sandblasted / Handle ROUND170 / Reliable locking system with SECURO finger scanner in the handle and ARMO COMFORT ELECTRO lock / Stainless steel protective trim 6203 / Frontal ambient lighting LUX 6273









Colour 9005 FS / Additional paint outside wood decor TWISTED OAK / Satinato glass / Handle ROUND135 NERO / Reliable locking system with SECURO finger scanner in the handle and ARMO COMFORT ELECTRO lock

7130

Colour FS 7016 / Glass motif sandblasted / Handle 9110 / Reliable locking system with SECURO finger scanner and ARMO COMFORT ELECTRO lock / Stainless steel protective trim 6267





7330

Colour 70161 / Additional paint outside BLACK OAK / Glass motif sandblasted / Handle 9110 / Reliable locking system with SECURO finger scanner and ARMO COMFORT ELECTRO lock / Stainless steel protective trim 6267



7230

Colour 70105 / Additional paint outside 70161 / Glass motif sandblasted / Handle 9103 / Reliable locking system with SECURO finger scanner and ARMO COMFORT ELECTRO lock / Stainless steel protective trim 6203





7190

Colour FS 6005 / Glass motif sandblasted / Handle ROUND55 / Stainless steel protective trim 6203

7370

Colour FS 8019 / Glass motif sandblasted / Handle ROUND55 / Stainless steel protective trim 6203





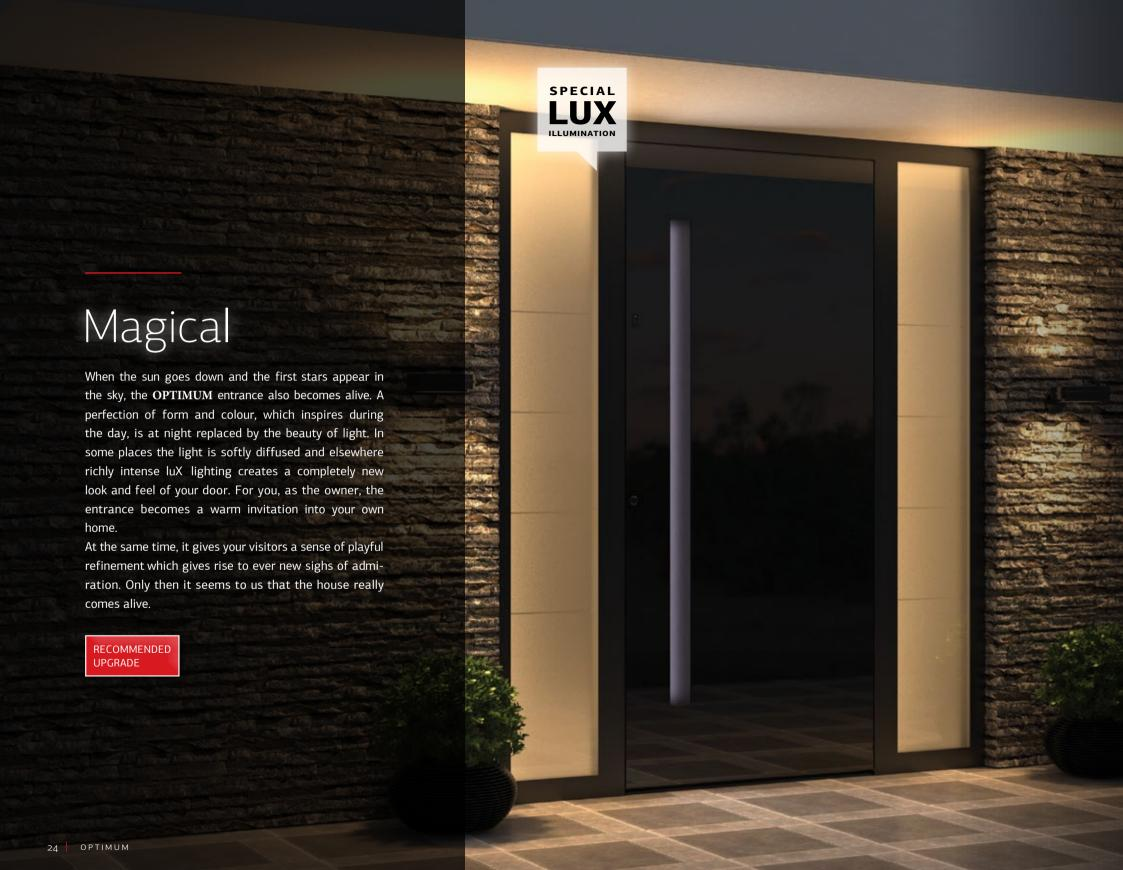


7390

Colour RAL 9016 / Glass motif sandblasted / Handle ROUND75 / Stainless steel protective trim 6267

7300

Colour RAL 9016 / Glass motif sandblasted / Handle ROUND55 / Stainless steel protective trim 6203





Elegant glass

The **OPTIMUM** collection also includes a unique selection of doors with a glass cover. This gives your door an extremely sophisticated, minimalist and glamorous look. Combine this with side panels to create an elegant impression of a large area of glass with a beautifully coherent design. Are you looking for the perfect finishing touch? Try adding a matte black door handle.







7510

Colour FS 7016 / Glass ESG NIGHT SKY GLOSS / Handle 9617 with LUX illumination / Reliable locking system with SECURO finger scanner and ARMO COMFORT ELECTRO lock

7510

Colour FS 7016 / Glass ESG NIGHT SKY GLOSS / Handle ANGULAR180 NERO / Reliable locking system with SECURO finger scanner in the handle and ARMO COMFORT ELECTRO lock



Exceptional CarbonCore construction

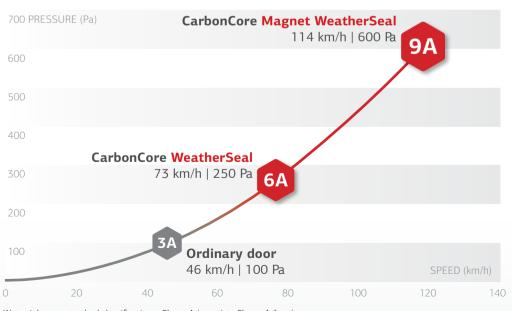


When the weather is nice, the seal of every new door works perfectly Eventually, some warp, cold air enters the house underneath them or at the sides and creates an unpleasant draft. After a few years of bracing all kinds of weathers, the seal loosens. It gets even worse in stormy weather when rain and wind beat against the door.

Most of the new entrance doors on the market are watertight to wind speeds of about 50 km/h. CarbonCore doors with Magnet WeatherSeal have been accredited with the exceptional **9A** watertightness rating in laboratory tests, as they remained completely watertight at a pressure of 600 Pa, which corresponds to wind speeds of 114 km/h. This is as much as six times the strain that a normal entrance door can withstand.

CarbonCore Watertightness





 $Watertightness\ standard\ classification-Class\ 1A\ (worst)\ to\ Class\ 9A\ (best).$ Air permeability standard classification-Class\ 1\ to\ 4\ (worst\ to\ best).

CarbonCore LEVEL

CarbonCore SOFT





Powered by

CarbonCore WeatherSeal THERMAL TRANSMITTANCE



0,80 W/(m²K)

WATERTIGHTNESS CLASS



6A

WATERTIGHTNESS AT WIND SPEED



73km/h | 250Pa

AIR PERMEABILITY CLASS



4

CarbonCore Magnet WeatherSeal



STANDARD



0,71*
W/(m²K)



9A



114km/h | 600Pa



4

^{*} Additional insulation in profiles.

Standard equipment.



Clear glass



Satinato glass



Clear glass motif sanblasted



Sealing system WeatherSeal



View outside din right



Flush alignment on the inside



Safety rosette cylinder




Triple glazing



View inside

din right

3-point safety lock ARMO



Three solid 3D adjustable hinges in door-colour



Stainless steel handle 6039



Safety profile cylinder ARMO 1 with 5 keys

Extra equipment.



Concealed hinges



Additional insulation in



View inside

Concealed hinges

din left

profiles



Sealing system

Magnet WeatherSeal



Satinato glass motif sandblasted




View outside din left Concealed hinges



5-point safety lock ARMO


Choose the colour



alu col ours wood decor 90147 English Oak Oiled Oak Oak Winchester RAL 9007 Rustics Golden Oak 70161 Dark Oak Black Oak Cherry FS 8016 Vintage old dark wood Concrete Imitation #TRENDS #TRENDS #TRENDS FS 9005 Natural Oak Twisted Oak Olive FS 3004

Bar handles to make an entrance with

Handles are the most personal part of the door. Every resident touches it at least a thousand times a year, which is why pay special attention to them. We select one of the basic forms, either round or angular, and determine the exact length <code>flwosing</code> mm, 950 mm, 1150 mm, 1350 mm, 1500 mm, 1700 mm or 1800 mm. To ensure the best impression and a personal touch, we have created several series of unique illumination upgrades of handles that use patented technology and that were awarded the prestigious international German Design Award Special 2019.







LABELUX

The technology patented will make your surname or any other inscription shine out from the surface of a handle, fully levelled with the surface. This magical detail remains even while the handle is in use.







LUX

Soft ambient illumination of a vertical or plain door handle illuminates the entire house, creating a beautiful and magical atmosphere and feelings of safety and comfort in your home.

Additional Equipment

The choice of door handle and accessories underlines your style and leaves no doubt about your sense of aesthetics.





STAINLESS STEEL PROTECTIVE TRIM













Complete security and comfort

ARMO

Classic three-point unlocking with a modern security cylinder lock with two massive hooks

• Upgrade possible with secure five-point ARMO MAX lock.

ARMO COMFORT

Upgrade of the standard ARMO version, with

- · automatic mechanical locking and
- $\boldsymbol{\cdot}$ anti-locking setting that allows the door to be opened comfortably from the outside with a single push.

ARMO COMFORT ELECTRO WITH SECURO FINGERPRINT SCANNER

- · Superior comfort and unsurpassed security
- Enables connection to remote unlocking systems and fingerprint scanners
- · Allows motorized keyless unlocking and automatic mechanical locking.





NEUFFER Fenster + Türen GmbH Kronprinzstraße 8 70173 Stuttgart Germany

Phone: +49 711 80 60 - 180

Fax: +49 711 860 60 111

Web: www.neuffer.de E-Mail: info@neuffer.de

Powered by:





